

Using Corn Distillers By-Products in Turkey Rations

Sally Noll Extension Poultry Specialist University of Minnesota





What is DDGS?

- Distiller's dried grains with solubles (DDGS)
 - By-product of the dry-milling ethanol industry
- Nutrient composition is different between dry-mill, wet-mill and beverage alcohol by-products
 - DDGS fuel ethanol
 - DDGS whiskey distilleries
 - Corn gluten feed wet mill
 - Corn gluten meal wet mill
 - Brewer's dried grains beer manufacturing
- Nutrient content depends on the grain source used
 - Corn DDGS Midwestern US
 - Wheat DDGS Canada
 - Sorghum (milo) DDGS Great Plains US
 - Barley DDGS



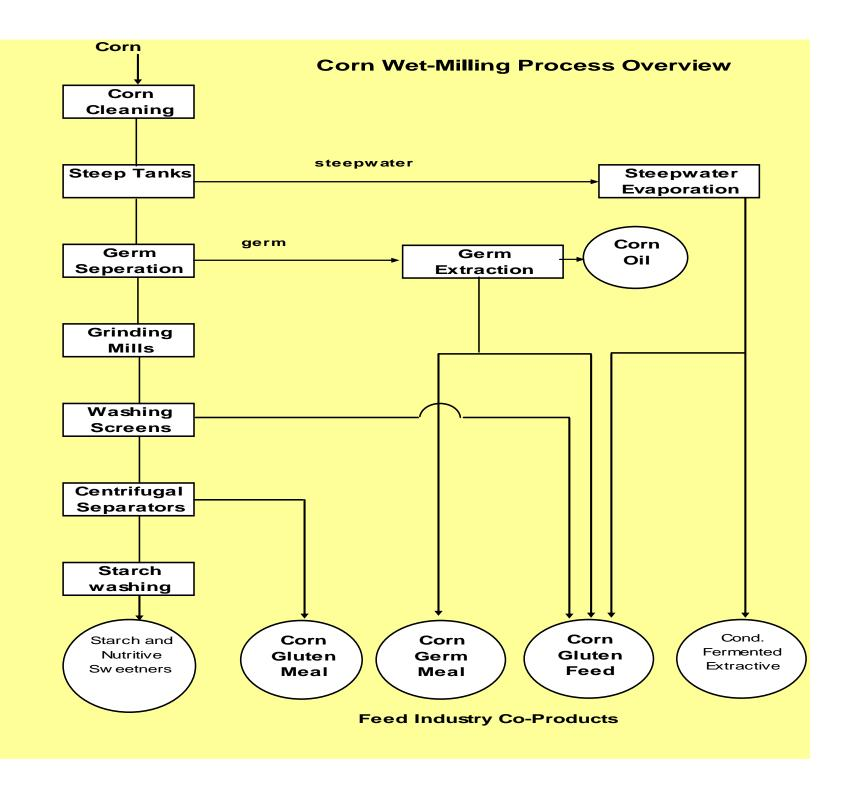
Corn Processing

- Wet milling-starch, oil
- Dry milling
 - Human food application (Cereals, oil, corn meal)
 - Ethanol production
 - Brewing
- Large variety of products available
 - Seeing different by-product compositions as corn processors meet specific markets



Wet Milling

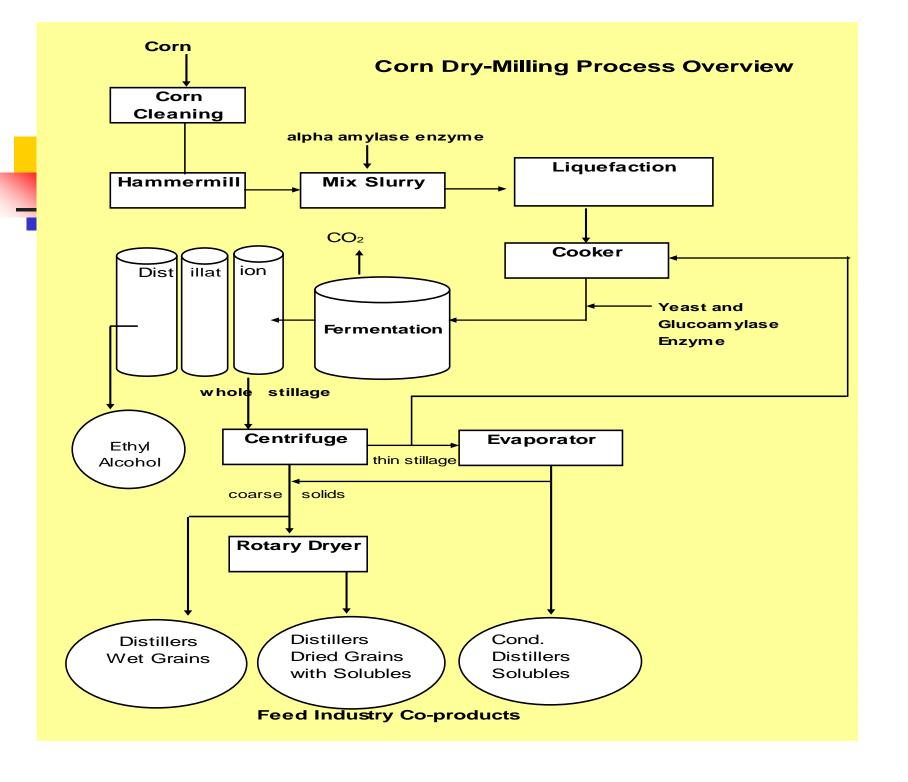
- Used for the production of starch and oil
- Feed products produced
 - Condensed corn fermented extractives
 - Corn germ meal (oil removed)
 - Corn gluten feed (bran, fiber)
 - Corn gluten meal (gluten protein)





Dry mill – ethanol production

- Fermentation process
 - Several potential starch sources grains, etc.
- Feed products produced-defined by input grain – corn, rye, wheat, sorghum, etc.
 - Condensed solubles
 - Distiller grains (wet or dry)
 - Distiller grains with solubles (wet or dry)





Distillers Products Definitions

27.6 Distillers Dried Grains with **Solubles** is the product obtained after the removal of ethyl alcohol by distillation from the yeast fermentation of a grain or a grain mixture by condensing and drying at least 3/4 of the solids of the resultant whole stillage and drying it by methods employed in the grain distilling industry. The predominating grain shall be declared as the first word in the name.

Corn By-Products Why proper identification is important

	Corn	Distillers	Distillers	Distillers	Corn
		Grains	Solubles	Grains Plus	Gluten
		Dehyd	Dehyd.	Solubles	Meal
				Dehyd (DDGS)	
ME kcal/lb	1519	894	1330	1125	1687
Protein	8.5	27.8	28.5	27.4	62
%					
Lysine	.26	.78	.9	.75	1.03
%					

Book values, NRC 1994

Benefits and Limitations of DDGS for Poultry

Benefits


- Moderate energy and amino acid source when limited to < 20% of the diet
- Source of highly available P
 - Reduce manure P
- May improve egg yolk and skin color (xanthophyll)
- Source of "unidentified growth factors" (yeast components?)
- Palatable (no feed rejection)
- Reduced ammonia emissions (ISU, Bregendahl, 2006)
 - Chicken layers
 - Turkeys???

Limitations

- Energy value ~ 84% of corn
- Low protein quality
 - Low in lys, arg, trp
- Sources high in sodium may increase litter moisture if adjustments to dietary salt levels are not made
- Phosphorus levels can be in excess in combination with animal by-product inclusion



- What is the nutrient composition of the product (variability)
- What does the diet look like with DDGS
- What levels of inclusion
- Mesh with alternative protein ingredients




DDGS Varies Nutrient Content and Digestibility, Color, and Particle Size Among U.S. Sources





- What is the nutrient composition of the product?
 - Energy
 - Lysine content
 - Total
 - Digestible
 - Phosphorus
 - Bioavailability



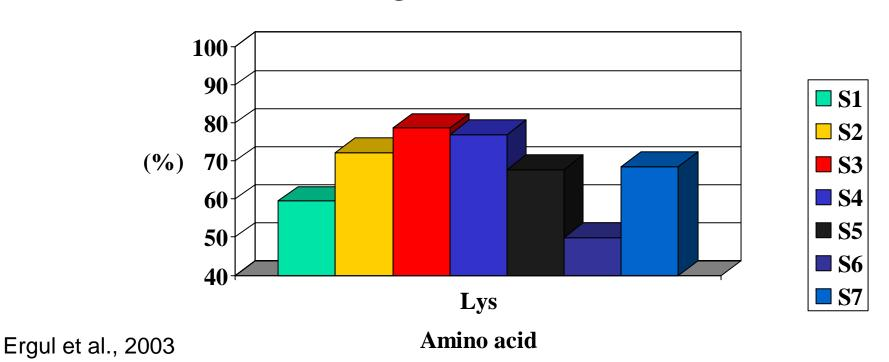
Lysine Content and Digestibility

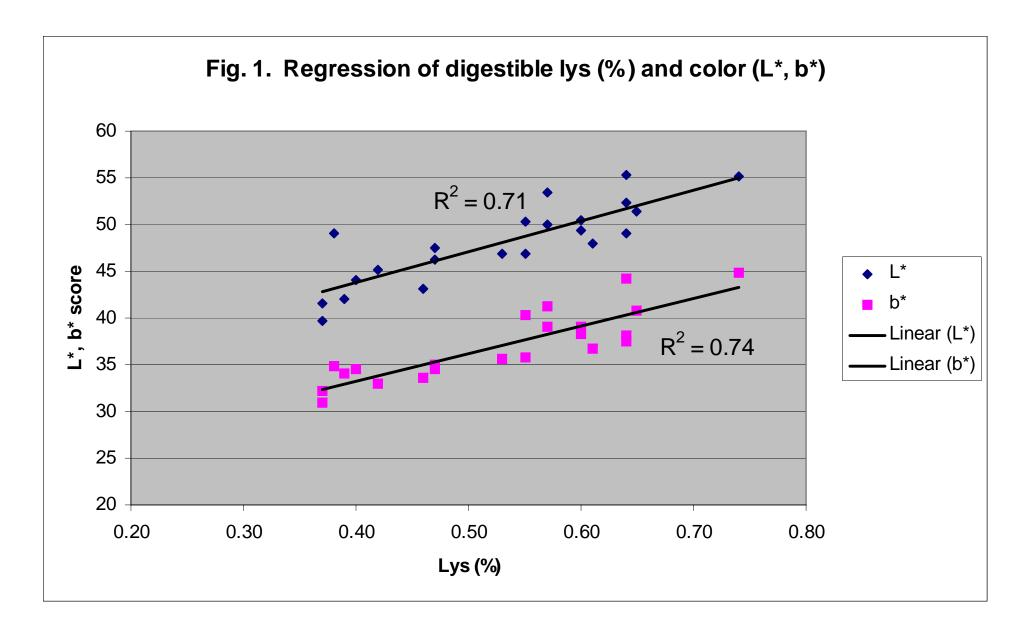
Source	No. of Samples	Lysine Content (%)			
		Ave.	Range	Ave.	Range
Ergul et al. 2003 ¹	20	.73	.59- .89	72	59-84
Batal and Dale 2006 ²	8	.71	.39- .86	70	46-76
Fastinger et al. 2006 ¹	5	.64	.48- .75	76	65-82



Lysine Digestibility for Poultry as Affected by Production Source

Digest. AA Coeff.





Source: Dr. Sally Noll (2003)

Metabolizable Energy for

DDGS

Energy	level
--------	-------

- Feed conversion
- Least cost formulation for high energy diets
- Other determinations higher than NRC reported value of AMEn 1125 kcal/lb

Source	AMEn	TMEn
	(kcal/lb)	
NRC, 1994	1125	
Potter,	1300	
1966		
Noll,	1280	1280
2004		
Roberson 2004	1250	
Batal & Dale, 2006		1280




Availability of Phosphorus

Ingredient	P, %	P, avail.	% P Avail.
		%	
Corn*	.28	.08	28
SBM*	.62	.22	35
DDGs*	.72	.39	54
DDGs (UGA)	.74	~.47	61-68 (64)
DDGs(UI)	.73	~.6	69-102
DDGs (MSU)			(82)
			76-85 (80)

*NRC, 1994



- What is the nutrient composition of the product (variability)
- What does the diet look like with DDGS
- What levels of inclusion
- Mesh with alternative protein ingredients



Tara Turkey Crewer Diete					
Tom Turkey Grower Diets			DDGS Lev	/ei	
Digestible basis, 8-11 wks					
	Spec.	0%	10%	20%	30%
			%		
Corn		55.11	49.64	44.16	38.62
SBM		32.40	27.80	23.19	18.59
DDGS		0	10	20	30
PBM		6	6	6	6
Dicalcium phosphate		0.711	0.450	0.189	0
Calcium carbonate		0.614	0.794	0.975	1.116
DL-Methionine		0.201	0.182	0.164	0.145
L-Lysine HCL		0.145	0.220	0.295	0.369
Threonine		0.050	0.050	0.050	0.050
Animal fat		4.044	4.238	4.432	4.652
Other					
Nutrients					
Protein (%)		22.7	23.0		
Metabolizable energy (kcal/kg)	3150	3150	3070	3150	3150
Calcium (%)	1.10	1.10	1.10	1.10	1.10
Phosphorus, total (%)		0.84	0.84		
Phosphorus, available (%)	0.55	0.55	0.55	0.55	0.56
Met + Cys (%)	0.805	0.805	0.805	0.805	0.805
Lysine (%)	1.219	1.219	1.219	1.219	1.219
Arginine (%)		1.348	1.306	1.263	1.221
Tryptophan (%)		0.212	0.200	0.187	0.174
Threonine (%)	0.768	0.768	0.768	0.768	0.768




Tom Turkey Grower Diets

Digestible basis Change in ingred. levels					
8-11 wks of age	DDGS	Level	With	DDGS	_lbs per
	0	10	%	lbs per ton	100 lbs DDGS
Corn	55.11	49.64	-5.47	-109	-55
SBM	32.40	27.80	-4.61	-92	-46
DDGS	0.00	10.00	10.00	200.00	100
Dical	0.71	0.45	-0.26	-5.22	-2.61
Ca. carb.	0.61	0.79	0.18	3.62	1.81
DL-Methionine	0.20	0.18	-0.02	-0.37	-0.19
L-Lysine . HCL	0.15	0.22	0.07	1.50	0.75
Animal fat	4.04	4.24	0.19	3.88	1.94



- What is the nutrient composition of the product (variability)
- What does the diet look like with DDGS
- What levels of inclusion
- Mesh with alternative protein ingredients





Feeding DDGS to Market Turkeys

- What are maximum feeding levels
 - **5**, 10%
 - 20% or greater??





DDGs in Market Turkey Diets

- Early research prior to 1970's – turkey poults to 8 wks
- Levels of 10% similar or improved growth
- Levels of 20% increased feed/gain



Current Market Turkey Research

- Roberson, 2003
 - Hen turkeys grow/finish diets
 - Isocaloric; digestible or total amino acids
- Noll ongoing
 - Tom turkeys grow/finish diets (5-19 wks)
 - Formulation isocaloric; digestible amino acids

DDGs and Turkey Hen Diets

DDGs %	BW 105 da, lb	F/G 75-105 da
Ехр. 1		
0	18.81*	2.99
9	18.54	3.07
18	18.14	3.21
27	18.00	3.21
Exp. 2		
0	18.76	3.44
7	18.65	3.54
10	18.74	3.46

From: Roberson, 2003

^{*} Significant Linear Component

Market Tom Trials-Grow/Finish Diets (University of Minnesota)

Trial*	Trt	DDGs,%	BW, lb	F/G
1	Control	0	41.7	2.44
	DDGs	12-8	41.9	2.48
2	Control	0	42.2	2.64
	DDGs	11-8	42.2	2.65
3	Control	0	40.4	2.67
	DDGS	10	40.2	2.63

^{*}Trial weeks of age; 1=5-19 wks; 2=8-19 wks; 3=11-19 wks

Levels above 10% (Trials 4 & 5)

Level (%)	BW 19 wks		
	lbs		
0	38.5		
10	38.8		
20	38.6		

Level (%)	BW 19 wks
	lbs
0	38.4ª
10	38.2 ^{ab}
20	37.6 ^b



Trial Differences

- Trial 4
 - Winter season
 - Normal protein
 - Low levels of MBM

- Trial 5
 - Spring/summer
 - Reduced protein
 - Low levels of MBM



Market Turkey Study 2006

- Diet Inclusion Levels
 - DDGS inclusion levels 0, 10, and 20%
 - PBM inclusion levels of 0, 8, and 12%

4

Methods

<u>Diets</u>

- Ingredients assayed for proximates and digestible amino acids
- Formulated to provide 100% digestible thr and supplemented with met and lys
- Isocaloric to control
- Ratio of calcium to available phosphorus maintained at 2:1
- Fed as mash
- Experimental period 5 19 wks of age

Turkeys

- Male Large White, Nicholas strain
- 10 birds/pen, 8 replicate pens/treatment

Diet Composition (%) Selected Diets 5-8 wks of Age

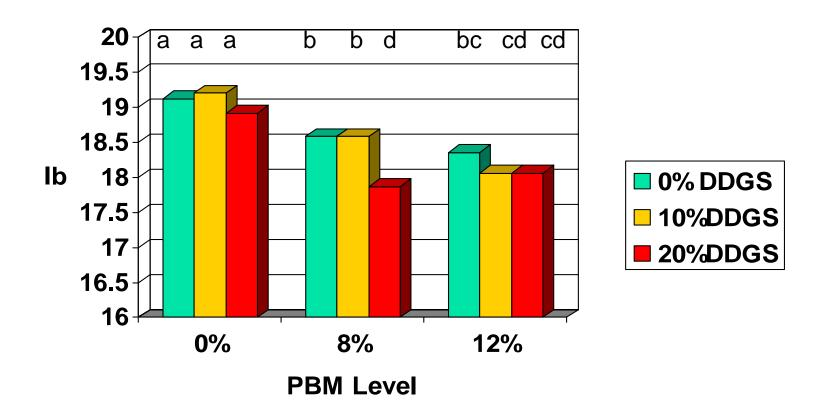
Ingredient	Trt 1	Trt 3	Trt 5	Trt 9
Corn	46.62	55.10	33.60	41.24
SBM	43.05	29.62	35.36	22.07
PBM	0	12	0	12
DDGS	0	0	20	20
DI-met	.18	.17	.155	.147
L-lys HCI	.112	.137	.289	.312
Animal fat	5.27	2.01	6.03	3.08
Dical	2.56	.03	2.259	

Results

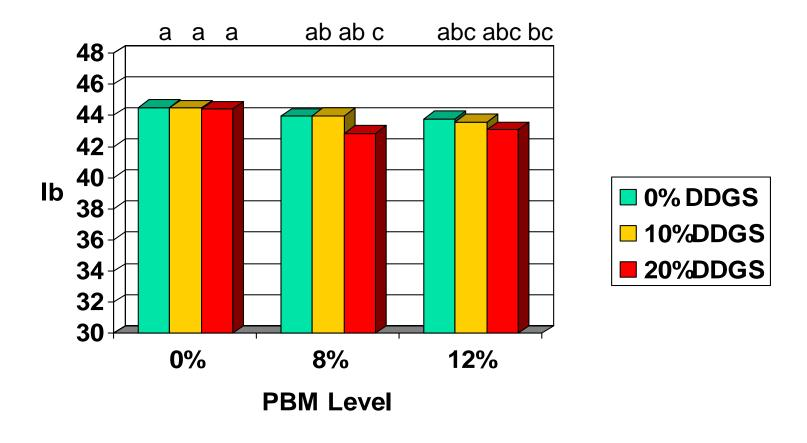
- Diet affected body weight and feed efficiency
- Response to DDGs was dependent on PBM level
 - body weight at 11 wks of age
 - feed efficiency (5-19 wks of age)



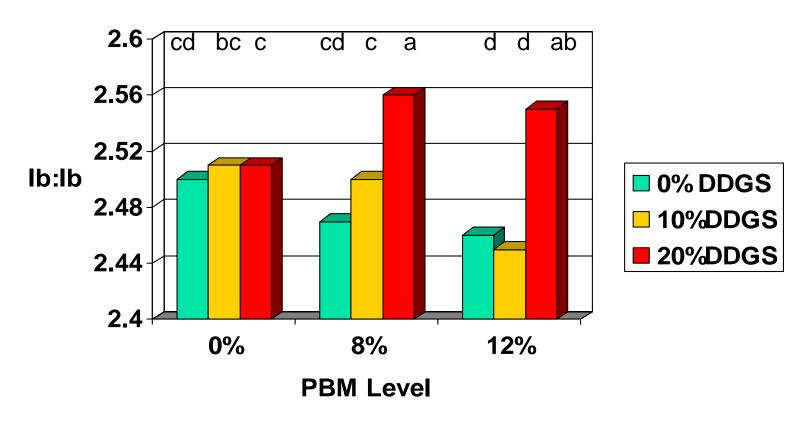
Body weight response to DDGS and PBM at 11 wks of age







Interaction of DDGS and PBM on 5-19 wk F:G



DDGS x PBM (P<.02)



- In comparison to a corn-soy control diet, addition of PBM at 8 or 12% depressed body weight to 11 wks of age.
- In comparison to a corn-soy control diet, addition of 10 or 20% DDGS resulted in similar performance
- In comparison to a corn-soy control diet, addition of both PBM and 20% DDGS resulted in poorer performance, although performance of birds in the trial was very acceptable regardless of treatment.
 - Potential amino acid imbalance or deficiency (?)
 - Excess calcium & phosphorus (?)



Inclusion levels for turkeys

- Market Turkeys
 - Hens
 - Up to 10% (Roberson et al 2003)
 - Toms (Noll, 2006)
 - Up to 10% in summer season or lowered protein diets
 - Up to 20% in winter season or normal protein diets; or diets without animal protein



New Processes and New Distiller's Grains Co-Products

- Driven by:
 - Improve efficiency in ethanol production
 - Reduce fuel costs
 - Utilize solubles as liquid
 - Combustion
 - Extract Biodiesel
 - Develop value added products



New Corn Processing Methods for Ethanol

- Examples of modified processes
 - Use of new technology to concentrate protein
 - Enzymes
 - Steam/acid processing
 - Fractionation remove nonfermentables
 - Removal of bran and/or germ prior to fermentation
 - Removal of phosphorus
 - Removal of oil/solubles (fuel source)
 - Removal of fiber (elusieve)



New co-products

- High protein
 - Dakota Gold
- Corn germ, dehyd
 - Dakota Gold
- Others research/development
 - NREL/Minnesota high protein
 - University of Illinois
 - QTI (Glutenol)

Nutrient Content Corn Co-Products

		High Protein	
Nutrient	"Traditional" DDGS	DDGS	Corn Germ, Dehyd.
Dry matter, %	90.7	91.9	93.7
Crude protein, %	26.6	43	15.6
Crude fat, %	9.7	3.0	17.8
ME (poultry), kcal/lb	1297	1222	1775
NDF, %	23.6	18.7	22.8
Ash, %	4.1	1.8	5.4
Phosphorus, %	0.79	0.37	1.40
Lysine, %	0.83	1.19	.82
Methionine, %	0.52	0.85	0.26
Cystine, %	0.73	0.96	0.48
Threonine, %	1.01	1.63	.57



- Variability exists among sources of DDGS
 - To minimize:
 - Use color as a quick measure of quality
 - Get product from one source
 - New plants time to produce a consistent product
 - Request current analyzed values or obtain analyses
 - Make sure product is correctly identified
 - DDGS vs DDG vs corn germ vs high protein DDG



Summary - Continued

- Incorporation of DDGs into turkey diets
 - Replaces corn and soy
 - Less supplemental methionine & dicalcium phosphate needed
 - Need more supplemental fat and lysine to keep energy and lysine levels



- Corn DDGs can be fed to market turkeys
 - Up to 10% for hens and 20% for toms
 - Lower levels in diets for young poultry (2-5%)
- Formulate with minimums for tryptophan and arginine in addition to those for lys, TSAA, and thr
- Formulate on basis of digestible amino acid content and adjust for higher phosphorus availability
- Lower maximum level of use in low density or low protein diets



www.ddgs.umn.edu



Acknowledgments UM Turkey Research Program

- University of Minnesota staff-Jeanine Brannon, Fred Hrbek
- University of Illinois Carl Parsons
- Michigan State University Kevin Roberson, Jayne Kalbfleisch
- University of Wisconsin River Falls Bonnie Walters
- MTGA Nutrition Subcommittee- Dick Nelson, George Speers, Jim Halvorson, Gary Johnson, Greg Engelke, Virgil Stangeland,
- Funding Minnesota Turkey Research & Promotion Council, Central Bi-Products, ADM, Minnesota Corn Growers Association, Commodity Specialist Company, AURI, DakotaGold, Midwest Poultry Research Program